

Contents

Forward	3
Overview	4
The United States	11
The United Kingdom	16
Brazil	21
China	25
Insights from sothebysrealty.com	29

Forward



The landscape of the luxury real estate market is ever-evolving, as the motivations, needs and desires of consumers in this sector continue to change and develop.

The Sotheby's International Realty® Luxury Lifestyle Report aims to define the purchasing behaviors of the wealthy. We surveyed affluent consumers in the United States, United Kingdom, Brazil and China and found that the majority are more likely to purchase a lifestyle property now than they were five years ago.

Our study also showed that compared with five years ago, a majority of affluent consumers are more confident in the strength of the housing market in their country of primary residence. These insights are important because we have seen the luxury sector lead the way for the overall real estate recovery. High-net worth consumers are recognizing the critical role real estate plays in building wealth...and they are investing in it.

We also tapped into our own arsenal of data gathered from sothebysrealty.com, where we took a deep look into what lifestyles and amenities are trending right now.

We hope the information uncovered in this report offers insight and inspiration for your next real estate purchase.

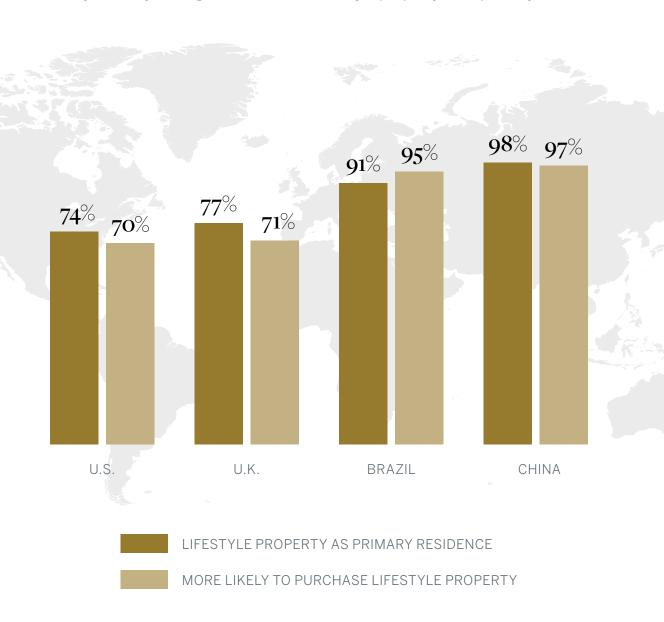
Philip White

President & Chief Executive Officer Sotheby's International Realty Affiliates LLC

OVERVIEW

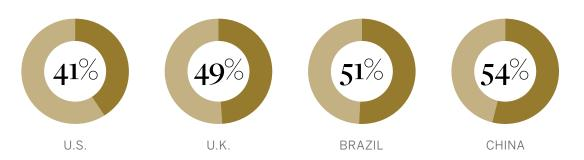
CONFIDENCE INCREASING

The Sotheby's International Realty® Luxury Lifestyle Report surveyed affluent consumers in the United States, United Kingdom, Brazil and China, and found that the majority in all 4 countries are more likely to purchase a LIFESTYLE property now than they were 5 years ago, and to make a lifestyle property their primary residence.



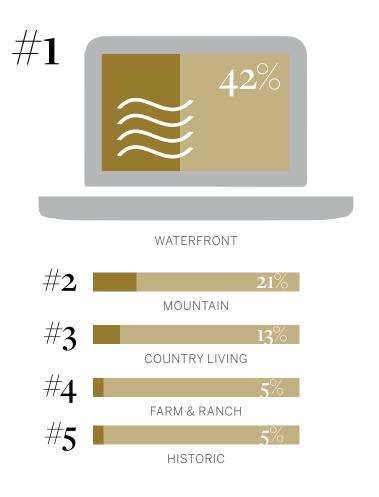
LIFESTYLE HOMES: A GLOBAL DEMAND

A WATERFRONT PROPERTY was the top choice for what affluent consumers would consider purchasing next.



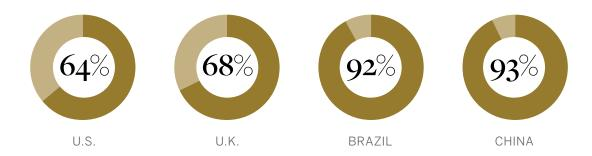
LIFESTYLE AT A GLANCE

TOP 5 lifestyle searches on sothebysrealty.com



ALL IN THE FAMILY

The majority of affluent consumers in the United States, United Kingdom, Brazil and China also were likely to make a **LEGACY HOME PURCHASE**, which is a property intended to remain in the family or be gifted to children.



A survey of Sotheby's International Realty network members revealed that more than half of respondents are seeing their clients who are in the market for a legacy home SPEND BETWEEN \$1 AND \$3 MILLION ON THAT PURCHASE.



PURCHASING MOTIVATIONS AT A GLANCE

A survey of Sotheby's International Realty network members revealed the following factors influenced a real estate purchase:



39% FAMILY NEEDS



36% LOCATION



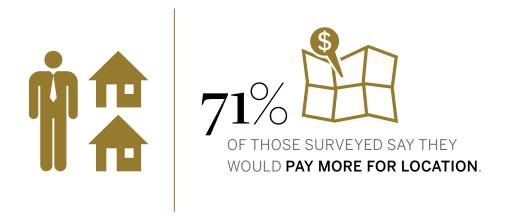
RETURN ON INVESTMENT

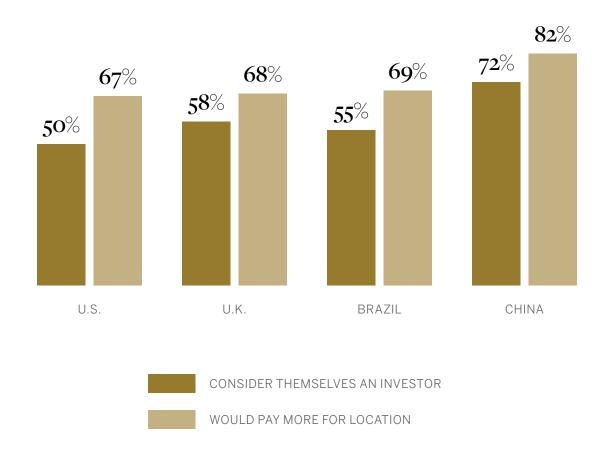


LIFESTYLE

PORTRAIT OF AN AFFLUENT CONSUMER

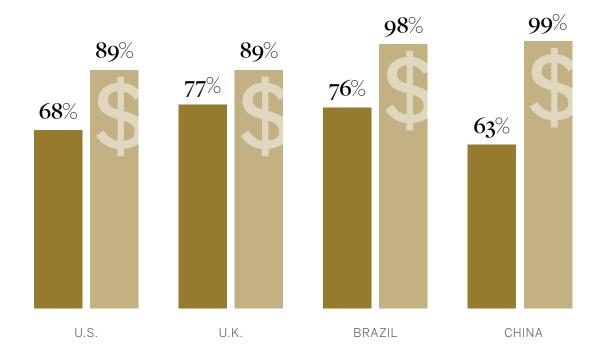
Most affluent consumers in all four countries think "AN INVESTOR" is the top choice to describe themselves. They also purchased an average of 2 properties in the last 3 years, and proved the old adage—"location, location, location"—is still true.





GROWING WEALTH

Yielding a **RETURN ON INVESTMENT** was a key driver in the purchase of a property for affluent consumers. Compared to 5 years ago, a majority are more confident in the strength of the housing market in their country of primary residence.





LUXURY AMENITIES

What's trending in home luxury among affluent consumers? It centers on cars, water and art.



ART COLLECTION

51% China

27% UK

22% us

11% Brazil



$$37\%$$
 Brazil

32% UK

23% US

19% China



COLLECTOR'S GARAGE

$$32\%$$
 UK

28% us

20% Brazil

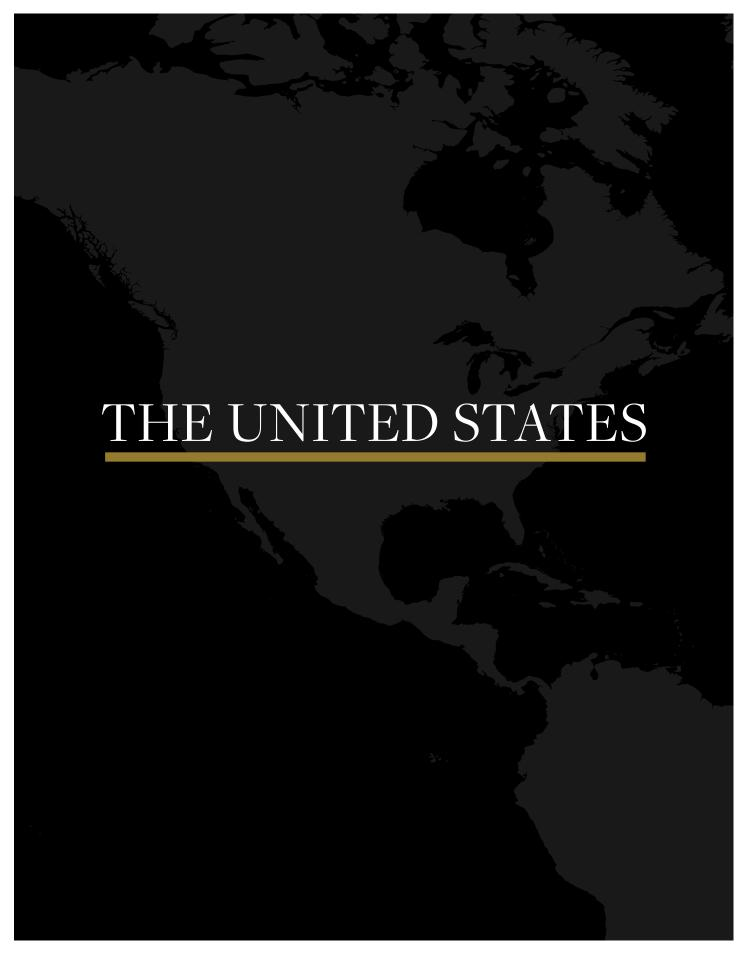
18% China



$$15\%$$
 Brazil 13% China 8% UK 7% US



OF SOTHEBY'S INTERNATIONAL REALTY NETWORK MEMBERS SAID THE NUMBER OF CLIENTS SEEKING A HOME WITH "SMART" **AMENITIES** HAS **INCREASED OVER** THE LAST 2 YEARS.

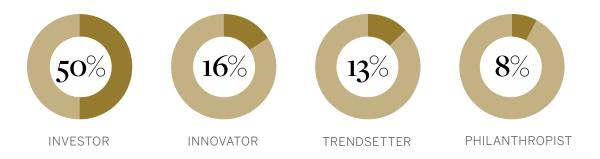


PORTRAIT OF AN AFFLUENT AMERICAN CONSUMER

Many affluent American consumers, defined as those with \$2 million or more in investable assets, own **MULTIPLE PROPERTIES**. On average, affluent consumers in the U.S. currently own 3 homes.

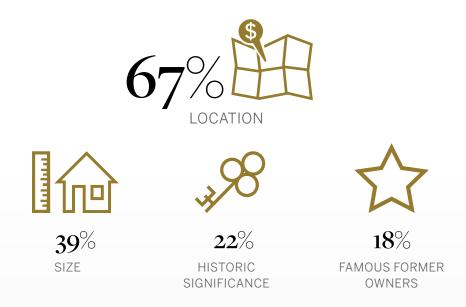


Affluent American consumers are not only investing in propertythey consider themselves part of the investor class. When asked what best described them, a majority said "AN INVESTOR."



LOCATION IS KING

The top home feature affluent American consumers are willing to pay more for is location, followed by size, historical significance and famous former owners, such as a celebrity. **LOCATION, LOCATION, LOCATION** – still rings true.



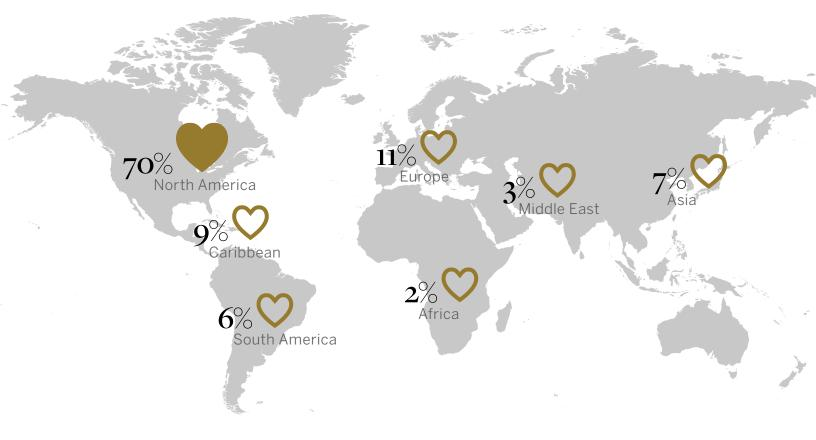


Today, location most definitely still is king. We live on Long Island, which is connected to the world's most famous island, Manhattan. Our miles of wooded coastline and pristine sandy beaches draw an affluent consumer seeking a sophisticated country estate with close proximity of the cultural and financial capital of the world.

Patricia J. Petersen, President and CEO Daniel Gale Sotheby's International Realty in New York

HOME IS WHERE THE HEART IS

When affluent American consumers were asked where they plan to purchase their next property, a majority said NORTH AMERICA.



HOUSE-PROUD

Affluent consumers take a sense of pride in their property investments – and affluent American consumers want to double as THEIR OWN ARCHITECT.



DESIGNED



21% **ECO-FRIENDLY**



20% HISTORIC SIGNIFICANCE



18% SMART HOME



10%FAMOUS FORMER OWNERS

HOTTEST "LIFESTYLE" PROPERTY TRENDS

When asked what they would consider purchasing next, the top choice for those in the United States was a WATERFRONT PROPERTY.



41%



FARM & RANCH





GOLF ACCESS



18% VINEYARD OR WINERY





The primary purchasing motivation is lifestyle—whether it's a Wall Street executive purchasing waterfront in the Hamptons or the Hollywood set looking for a weekend retreat in Santa Barbara—lifestyle is completely influencing where high net worth individuals choose to invest in real estate.

Kathy Korte, President and CEO Sotheby's International Realty's company-owned brokerages

LUXURY AMENITIES

In the U.S. the top desired luxury amenity was a MULTI-CAR COLLECTOR'S GARAGE.

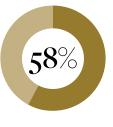


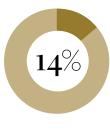
MULTI-CAR COLLECTOR'S GARAGE

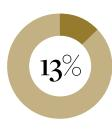


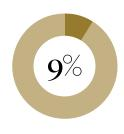
PORTRAIT OF AN AFFLUENT U.K. CONSUMER

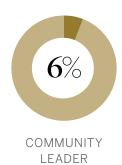
When asked what best describes them, a majority said "AN INVESTOR."











INVESTOR TRENDSETTER

INNOVATOR

PHILANTHROPIST

LOCATION IS KING

The top home feature affluent U.K. consumers are willing to pay more for is **LOCATION**.









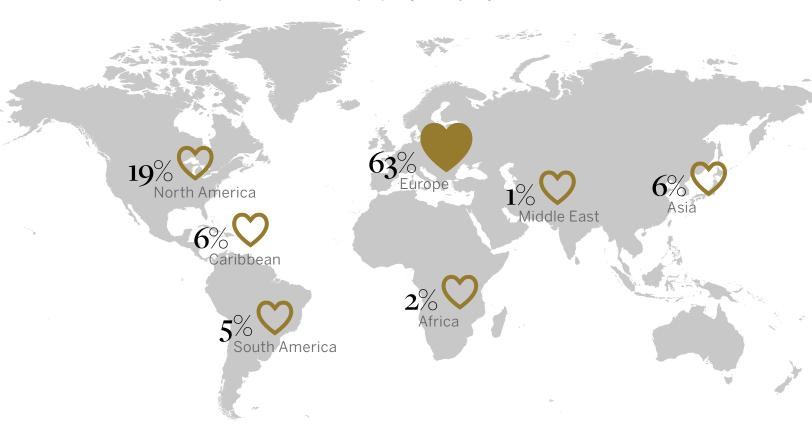
HISTORIC SIGNIFICANCE



12% FAMOUS FORMER **OWNERS**

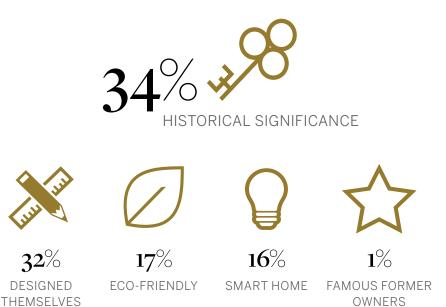
EURO-CENTRIC

When affluent U.K. consumers were asked where they plan to purchase their next property, a majority said **EUROPE**.



HISTORICALLY HOUSE-PROUD

When asked what they would be most proud to own the top pick among wealthy U.K. consumers was a home with **HISTORIC SIGNIFICANCE**.





The United Kingdom has a long history when it comes to architecture and in nearly all our cities and towns historical houses survive even some from Medieval times. The interest and desire to buy a 'piece of history' is still as strong as ever and in many cases classic historical examples of architecture or houses associated with historical figures attract a premium level of interest and quite often a premium price.



Chris Moorhouse, Head of Sales United Kingdom Sotheby's International Realty

HOTTEST "LIFESTYLE" PROPERTY TRENDS

When asked what they would consider purchasing next, the top choice for those in the U.K. was a WATERFRONT PROPERTY.





HISTORIC



20% FARM & **RANCH**



19% **GOLF ACCESS**



18% VINEYARD OR WINERY



SKI ACCESS

LUXURY AMENITIES

In the U.K. the top desired luxury amenity was a MULTI-CAR COLLECTOR'S GARAGE.



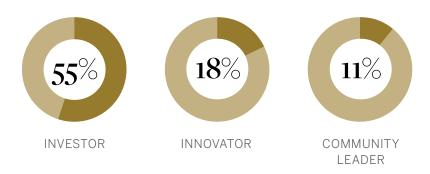


PORTRAIT OF AN AFFLUENT BRAZILIAN CONSUMER

On average, Brazilians who are affluent **OWN 4 PROPERTIES**, with more than 1 in 3 owning 4+ properties.



They also consider themselves part of the **INVESTOR CLASS**.



LOCATION IS KING

The top home feature affluent Brazilian consumers are willing to pay more for is - LOCATION.





SIZE



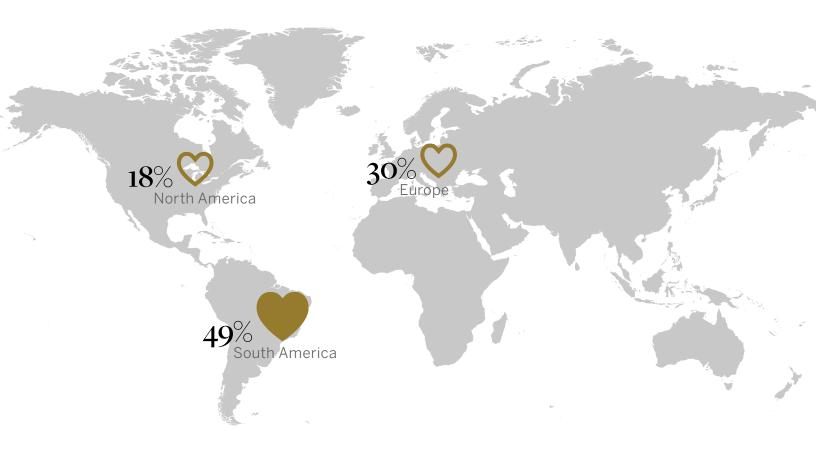
SIGNIFICANCE



FAMOUS FORMER OWNERS

HOME IS WHERE THE HEART IS

When affluent Brazilians were asked where they most want to purchase their next property a majority said **SOUTH AMERICA**.



HOUSE-SMART

A majority would be most proud to own a "SMART" HOME.







19% **ECO-FRIENDLY**



9% HISTORIC SIGNIFICANCE



FAMOUS FORMER **OWNERS**

BEACH PEOPLE

When asked what they would consider purchasing next, the top choice for affluent Brazilians was a WATERFRONT PROPERTY.





36% FARM & RANCH



18% HISTORIC



GOLF ACCESS



13% SKI ACCESS



VINEYARD OR WINERY




"We have seen a surge in buyers from Brazil with our general real estate sales and even more so with the sales of our new developments such as One Thousand Museum. Miami offers Brazilians the international flair that they are searching for at prices that are well below that of other major metropolitan cities. We are a growing economy and with that comes a thriving culture that is attracting a great deal of international buyers, specifically Brazilians."

Daniel de la Vega, President

ONE Sotheby's International Realty in Miami, Florida

LUXURY AMENITIES

In Brazil, the top desired luxury amenity was a **DEEP WATER DOCK**.



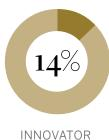


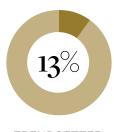
96% have purchased a property within the past 3 years.



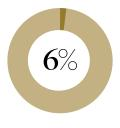
Wealthy Chinese are not only investing in property – they consider themselves part of the INVESTOR CLASS.











TRENDSETTER

COMMUNITY LEADER

PHILANTHROPIST





We observe China as the soon-to-be largest economy and a wealth engine with a high propensity for its nationals to seek financial safe harbor and education overseas. Asian demographics are the fastest-growing segment in Washington State with the greatest number stemming from China.



Dean Jones, Principal & Owner Realogics Sotheby's International Realty in Seattle, Washington

LOCATION IS KING

The top home feature affluent Chinese consumers are willing to pay more for is **LOCATION**.



82% LOCATION



46% SIZE



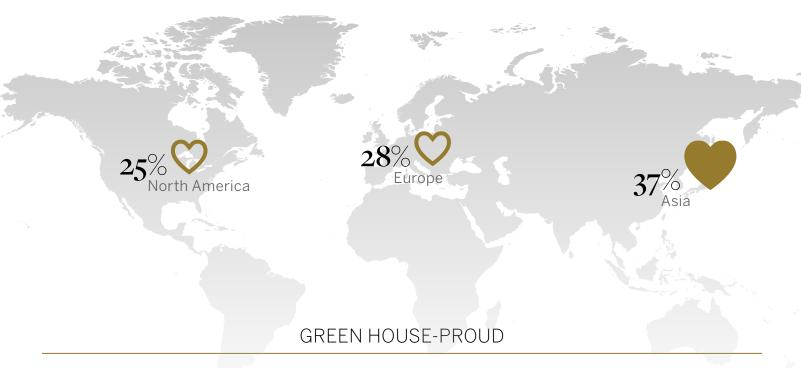
HISTORIC SIGNIFICANCE



FAMOUS FORMER **OWNERS**

HOME IS WHERE THE HEART IS

When affluent Chinese consumers are asked which region of the world they plan to purchase their next property, 37% picked ASIA.



Nearly half would be most proud to own an **ECO-FRIENDLY** home.



48% **ECO-FRIENDLY**



THEMSELVES



16% SMART HOME



HISTORICAL SIGNIFICANCE

HOTTEST "LIFESTYLE" PROPERTY TRENDS

When asked what they would consider purchasing next, the top choice was a WATERFRONT PROPERTY.





43% FARM & **RANCH**



VINEYARD OR WINERY





GOLF ACCESS





China is the largest country in Asia and Australia has strong links with China in trade. Sydney in particular has a large Chinese population whose contribution to the community and economy has been vital to its growth. Over the last five years the Chinese interest has grown and we expect this to continue in years to come as the Chinese middle class grows, which will lead to further foreign investment from China.

Michael Pallier, Managing Director Sydney Sotheby's International Realty in Australia

LUXURY AMENITIES

In China, the top desired luxury amenity is SPACE TO DISPLAY AN ART COLLECTION.



INSIGHTS FROM sothebysrealty.com

With affluent consumers desiring multi-car garages to house their car collections, space to display their artwork and deep water docks, here is how consumers around the world are searching for those amenities on sothebysrealty.com

TOP 10 COUNTRIES THAT SEARCHED FOR:

MULTI-CAR COLLECTOR'S GARAGES



Gainesville, Georgia | Property ID L4TSWY

# 1	United States	#6	France
#2	Canada	#7	Peru
#3	Finland	#8	Romania
#4	Germany	#9	Spain
#5	United Kingdom	#10	Ireland



of all multi-car garage amenity searches outside the U.S. were by consumers from **CANADA**

TOP 10 COUNTRIES THAT SEARCHED FOR:

DEEP WATER DOCKS



Key Biscayne, Florida | Property ID H45GBS



#1	United States	#6	Germany
#2	United Kingdom	#7	Canada
#3	Hungary	#8	Peru
#4	Colombia	#9	Switzerland
#5	Norway	#10	Czech Republic

TOP 10 COUNTRIES THAT SEARCHED FOR:

ARTIST STUDIOS



#6 #1 Germany United States #2 **#7** Peru Romania

#3 #8 France South Africa

#4 #9 United Kingdom Canada

#5 **#10** Norway Portugal

41%

of all artist studio amenity searches outside the U.S. were by consumers from **PERU**

NORTH AMERICA



Cherry Hills Village, Colorado | Property ID 82X5CV

UNITED **STATES**



49% of all lifestyle searches conducted in the U.S. are for **WATERFRONT** properties



17% of all lifestyle searches conducted in the U.S. are for **MOUNTAIN** properties





57% of all lifestyle searches conducted in Canada are for **WATERFRONT** properties



9% of all TENNIS lifestyle searches conducted on sir.com outside the U.S. were by consumers from Canada



8% of all $\mbox{\bf RESORT}$ lifestyle searches conducted on sir.com outside the U.S. were by consumers from Canada

THE WORLD AT A GLANCE

EUROPE



Florence, Italy | Property ID VHMCBW

EUROPE









- 48% of all lifestyle searches conducted in Europe are for **WATERFRONT** properties
- 35% of all AQUATIC lifestyle searches conducted on sir.com outside the U.S. were by consumers from Europe
- 19% of all $\mbox{\sc HISTORIC}$ lifestyle searches conducted on sir.com outside the U.S. were by consumers from Europe
- 15% of all <code>GREEN LIVING</code> lifestyle searches conducted on sir.com outside the U.S. were by consumers from Europe

EUROPE

FRANCE	\approx	46% of all lifestyle searches conducted in France are for WATERFRONT properties
TRITIOL	**	8% of all lifestyle searches conducted in France are for HISTORIC properties
	***	6% of all PRIVATE ISLAND lifestyle searches conducted on sir.com outside the U.S. were by consumers from France
GERMANY	\approx	46% of all lifestyle searches conducted in Germany are for WATERFRONT properties
		$9^{\!$
	**	9% of all lifestyle searches conducted in Germany are for HISTORIC properties
ITAIV	\approx	$45^{\%}$ of all lifestyle searches conducted in Italy are for <code>WATERFRONT</code> properties
IIALI		$12^{\circ\!\!\!/}$ of all lifestyle searches conducted in Italy are for <code>COUNTRY LIVING</code> properties
	**	$10^{\circ\!\!\!/}$ of all lifestyle searches conducted in Italy are for HISTORIC properties
	NA NA	9% of all PRIVATE ISLAND lifestyle searches conducted on sir.com outside the U.S. were by consumers from Italy

EUROPE

SPAIN		31% of all lifestyle searches conducted in Spain are for <code>MOUNTAIN</code> properties
	\approx	30% of all lifestyle searches conducted in Spain are for <code>WATERFRONT</code> properties
		$13^{\!$
SWEDEN	\approx	41% of all lifestyle searches conducted in Sweden are for <code>WATERFRONT</code> properties
	***	12% of all lifestyle searches conducted in Sweden are for <code>HISTORIC</code> properties
	A.	10% of all lifestyle searches conducted in Sweden are for SKI properties
SWITZERLAND	\approx	56% of all lifestyle searches conducted in Switzerland are for WATERFRONT properties
UNITED	\approx	$52^{\circ\!\!\!/}$ of all lifestyle searches conducted in the U.K. are for <code>WATERFRONT</code> properties
KINGDOM		21% of all lifestyle searches conducted in the U.K. are for <code>COUNTRY LIVING</code> properties

LATIN AMERICA & CARIBBEAN



St. Lucia | Property ID PZD89C

SOUTH AMERICA



36% of all lifestyle searches conducted in South America are for **WATERFRONT** properties



19% of all lifestyle searches conducted in South America are for **MOUNTAIN** properties



11% of all <code>SUBURBAN</code> lifestyle searches conducted on sir.com outside the U.S. were by consumers from South America



10% of all <code>TENNIS</code> lifestyle searches conducted on sir.com outside the U.S. were by consumers from South America

LATIN AMERICA & CARIBBEAN

VENEZUELA	A	64% of all lifestyle searches conducted in Venezuela are for MOUNTAIN properties
VENEZUELA	资产	10% of all lifestyle searches conducted in Venezuela are for <code>PRIVATE</code> <code>ISLAND</code> properties
	资产	12% of all PRIVATE ISLAND lifestyle searches conducted on sir.com outside the U.S. were by consumers from Venezuela
BRAZIL	\approx	35% of all lifestyle searches conducted in Brazil are for <code>WATERFRONT</code> properties
	***	10% of all lifestyle searches conducted in Brazil are for <code>HISTORIC</code> properties
		11% of all FLY-IN COMMUNITY lifestyle searches conducted on sir.com outside the U.S. were by consumers from Brazil
CARIBBEAN	\approx	42% of all lifestyle searches conducted in the Caribbean are for <code>WATERFRONT</code> properties
		$13^{\%}$ of all lifestyle searches conducted in the Caribbean are for <code>MOUNTAIN</code> properties

LATIN AMERICA & CARIBBEAN

CENTRAL AMERICA	38% of all lifestyle searches conducted in Central America are for WATERFRONT properties 18% of all lifestyle searches conducted in Central America are for MOUNTAIN properties
MEXICO	58% of all lifestyle searches conducted in Mexico are for MOUNTAIN properties 18% all lifestyle searches conducted in Mexico are for WATERFRONT properties
	11% of all GREEN LIVING lifestyle searches conducted on sir.com outside the U.S. were by consumers from Mexico
	9% of all MOUNTAIN lifestyle searches conducted on sir.com outside the U.S. were by consumers from Mexico

ASIA



Phuket, Thailand | Property ID Y72BJ2

ASIA



46% of all lifestyle searches conducted in Asia on sir.com are for WATERFRONT properties



10% of all lifestyle searches conducted in Asia on sir.com are for **MOUNTAIN** properties



9% of all lifestyle searches conducted in Asia on sir.com are for **COUNTRY LIVING** properties



13% of all <code>RESORT</code> lifestyle searches conducted on sir.com outside the U.S. were by consumers from Asia

HONG KONG



68% of all lifestyle searches conducted in Hong Kong are for **WATERFRONT** properties

ASIA

JAPAN	\approx	46% of all lifestyle searches conducted in Japan are for WATERFRONT properties
		11% of all lifestyle searches conducted in Japan are for <code>PRIVACY</code> properties
		$9^{\!$
		7% of all RESORT lifestyle searches conducted on sir.com outside the U.S. were by consumers from JAPAN
THAILAND	\approx	$29^{\circ\!\!/\!$
		22% of all lifestyle searches conducted in Thailand are for MOUNTAIN properties
CHINA	\approx	$33^{\circ\!\!/}$ of all lifestyle searches conducted in China are for WATERFRONT properties
	60	23% of all lifestyle searches conducted in China are for RETIREMENT properties
		11% of all lifestyle searches conducted in China are for <code>MOUNTAIN</code> properties
	60	$35^{\%}$ of all RETIREMENT lifestyle searches conducted on sir.com outside the U.S. were by consumers from China

AUSTRALIA & NEW ZEALAND



felbourne, Australia | Property ID 6573VL

AUSTRALIA



39% of all lifestyle searches conducted in Australia are for **WATERFRONT** properties



11% of all lifestyle searches conducted in Australia are for **COUNTRY LIVING** properties

NEW ZEALAND



45% of all lifestyle searches conducted in New Zealand are for **WATERFRONT** properties



20% of all lifestyle searches conducted in New Zealand are for **COUNTRY LIVING** properties



Zealand are for **MOUNTAIN** properties

THE WORLD AT A GLANCE

RUSSIA



RUSSIA



83% of all lifestyle searches conducted in Russia ... are for **COUNTRY LIVING** properties

27% of all <code>COUNTRY LIVING</code> lifestyle searches conducted on sir.com outside the U.S. were by consumers from Russia



METHODOLOGICAL NOTES: The Sotheby's International Realty Survey was conducted by Wakefield Research among affluent consumers ages 25 and older with 401 interviews conducted in the U.S., and 100 interviews conducted in the UK, 101 interviews conducted in Brazil, and 102 interviews conducted in China, between January 28 and February 18, 2014, using an email invitation and an online survey.

Results of any sample are subject to sampling variation. The magnitude of the variation is measurable and is affected by the number of interviews and the level of the percentages expressing the results. For the interviews conducted in this particular study, the chances are 95 in 100 that a survey result does not vary, plus or minus, by more than 4.9 percentage points for the U.S. sample, and 9.8 percentage points in the UK and Brazil sample and 9.7 among the China sample, from the result that would be obtained if interviews had been conducted with all persons in the universe represented by the sample.

Data from sothebysrealty.com: Google Website Analytics, sothebysrealty.com, January 1, 2013 - January 1, 2014